Energy Performance Contracts



Maryland

Baltimore City
Public Schools
\$18.5 Million
11 Years
Schedule 1
PEPCO

Baltimore City
Public Schools
\$2.7 Million
10 Years
Schedule 2
NORESCO

Baltimore City
Public Schools
\$9.5 Million
14 Years
Schedule 3
ESG

Prince George's
County
Board of Education
\$35.3 Million
16 Years

Johnson Controls

Prince George's
County
Board of Education
\$34.9 Million
13 Years
PEPCO

Housing Authority
Of
Baltimore City
\$53.0 Million
23 Years
NORESCO

Prince George's
County
Government
\$7.9 Million
15 Years
Schedule 1
Johnson Controls

Prince George's
County
Government
\$2.8 Million
14 Years
Schedule 2
PEPCO

Howard County Schools \$4.5 Million 15 Years Howard County Government \$4.0 Million 13 Years Phase 1 Energy Systems Howard County Government \$1.0 Million 13 Years Phase 2 Energy Systems State of Maryland Multi-Service Center \$17.7 Million 14 Years Schedule 2 Johnson Controls

University of Maryland
\$5.2 Million
14 Years
Takedown 3

University of Maryland
\$19.5 Million
15 Years
Schedule 04

Johnson Controls

University of MD
Center for
Environ. Sci.
\$1.7 Million
15 Years
Schedule 6
Constellation Energy

University of Baltimore
\$7.8 Million
15 Years
Schedule 3
ESG

State of Maryland Multi-Service Cntr. \$3.8 Million 15 Years Takedown 4 Johnson Controls

State of Maryland
Department of Agric.

\$2.1 Million
15 Years
Schedule 1

Johnson Controls

State of Maryland Rosewood Hospital \$5.9 Million 12 Years Takedown 2

State of Maryland Rosewood Hospital \$1.5 Million 13 Years Takedown 3 Spring Grove Hospital Center \$1.5 Million 14 Years Schedule 5

State of Maryland
Dept. of General
Services

\$8.9 Million
14 Years
Takedown 5
Custom Energy

Maryland Veteran's
Administration
\$646,950
14 Years
Schedule 8
NORESCO

Maryland
State Police

\$ 5.1 Million
14 Years
Schedule 7

Johnson Controls

State of Maryland Workforce Technology \$1.9 Million 145Years Schedule 9 Johnson Controls

\$2.6 Million
12 Years
Schedule 1

Custom Energy

City of Baltimore
\$ 1.6 Million
15 Years
Schedule 2

Custom Energy

City of Baltimore
\$2.5 Million
15 Years
Schedule 3
PEPCO

City of Baltimore \$14.0 Million 15 Years Schedule 5 City of Baltimore
\$3.9 Million
12 Years
Schedule 7

Johnson Controls

City of Baltimore
\$6.4 Million
15 Years
Schedule 10

Johnson Controls

City of Baltimore
\$4.6 Million
15 Years
Schedule 11

Johnson Controls

\$9.7 Million
15 Years
Schedule 15

Constellation

City of Baltimore \$3.1 Million 13 Years Schedule 16 City of Baltimore \$6.7 Million 10 Years Schedule 17

Wicomico County
\$4.1 Million
13 Years


ESG

Energy Performance Contracts













California









Idaho







Ohio





District of Columbia





Louisiana




Energy Performance Contracts





Georgia























New Jersey







New York







Massachusetts









Michigan



City of Warren
\$871,586
5 Years
Cogeneration
Project



Pennsylvania




















Virginia









Richmond Redevelopment Housing Authority \$6.1 Million 14 Years Self-Managed Energy Project



